

YOUR LIFE

4/

W de








WITH HALLMARK

At Hallmark Homes, we have one simple goal - to make you happy. We want you to love everything about your new home and the way we built it. We know you've worked hard to get to this point, so now's the time to choose a builder you can truly count on.

Recognised as one of South East Queensland's most trusted builders, we go to great lengths to understand your individual needs, always delivering a high level of personal service. We genuinely care about our customers, and we think it shows in everything we do, from the smooth building process to the renowned level of workmanship and superb quality finishes in all our homes.

Quite simply, it's our job to get it right. And because we've been building quality family homes since 1982, we really know our stuff. Just ask some of our past customers why they keep coming back to Hallmark again and again. We're passionate about giving you more home for your money. And that's why we know you'll be happy you built with Hallmark!















LUMA BY HALLMARK

Explore our collection of truly affordable homes, designed for the first home buyer who expects more. More style, more space and more flexibility than ever before. So, if you thought you couldn't afford the kind of home you've been dreaming of, think again. Think Luma.

GET MORE ON A SMALLER LOT.

Make the most of your space with efficient, innovative home designs. Discover our brilliant range of single storey homes built for narrow lots, ranging from 10m – 12.5m. You'll love our flexible floor plans, on-trend facades and upgrade options to suit your lifestyle.





At Hallmark Homes, we don't believe you should be constrained by budget. Just because you're a first home buyer doesn't mean you should have to settle for less. We knew there had to be a better way to give you what you want, so we started with a blank canvas and reimagined what was possible.

CLEVER, CONSIDERED DESIGNS.

Luma by Hallmark is different. Rather than working with an existing range and taking things out to suit your budget, our designers came up with a completely fresh new range of 21 premium home designs, featuring must have, on-trend living concepts. Quite simply, you've got the best of the best to choose from, at the most affordable price possible.



WE LISTENED TO YOU.

We took the time to understand what you wanted in your new home and then worked out a way to make it happen. As a result, the Luma range is bursting with your most requested layouts, design features, inclusions and finishes, such as on-trend façades, generous stone island benches, full sized laundries, plus much more.

HOW DOES LUMA WORK?

Luma's bespoke design system with interchangeable custom modules means you can mix and match to get exactly what you want, without blowing the budget. And with Luma, all the hard work has been done for you. Every single home design in the range is customisable, depending on what's important to you.

First, choose the floor plan that suits the way you want to live. Then, you can either go with it as is, or select from the custom-designed modules. It's so easy, and it's all pre-priced and ready to go, so you know exactly where you're at from the very start.





HOME FOR YOU

10 METRE LOT FRONTAGE RANGE

НОМЕ	PAGE	SIZE m ²	BED	LIVING	BATH	CAR
AMITY 143	8-9	148.82	3	1	2	1
MIAMI 139	10-11	144.20	3	1	2	1
MIAMI 186	12-13	187.50	4	2	2	1
CLOVELLY 157	14-15	163.15	4	1	2	1
CLOVELLY 168	16-17	178.79	4	1	2	1
METRO 192	18-19	191.36	4	1	2	2

12.5 METRE LOT FRONTAGE RANGE

НОМЕ	PAGE	SIZE m ²	BED	LIVING	BATH	CAR
MIAMI 175	24-25	175.11	4	1	2	2
MIAMI 189	26-27	191.82	4	2	2	2
MIAMI 208	28-29	212.31	4	2	2	2
TRINITY 176	30-31	175.74	3	1	2	2
MANLY 186	32-33	186.22	4	2	2	2
MANLY 200	34-35	200.36	4	2	2	2
MANLY 223	36-37	223.23	4	3	2	2
COVE 202	38-39	201.92	4	2	2	2
COVE 217	40-41	217.47	4	2	2	2
BANKSIA 216	42-43	215.90	4	3	2	2
BANKSIA 229	44-45	228.54	4	3	2	2
BYRON 216	46-47	216.40	4	3	2	2
BRONTE 231	48-49	230.42	4	3	2	2
BONDI 240	50-51	238.71	4	3	2	2
BONDI 250	52-53	250.06	4	3	2	2



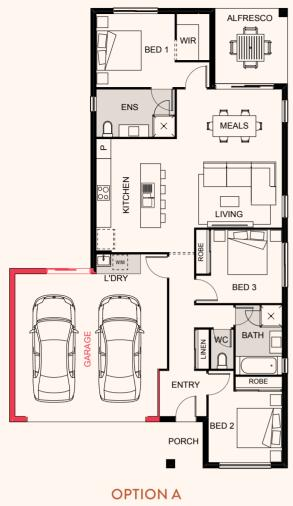


LUMA RANGE FOR

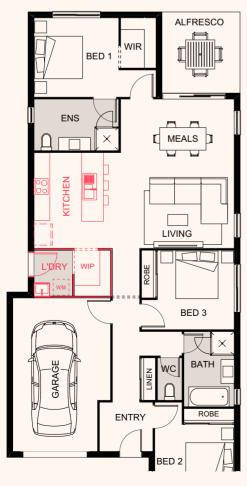
LOT FRONTAGE

Luma by Hallmark offers a fabulous selection of home designs created specifically to make the most of lots with a 10 metre frontage. Once you've chosen the floor plan that suits your lifestyle, check out our stunning range of façade options on pages 20 and 21. There's sure to be a look that reflects your individual style!

AMITY 143 OPTIONS

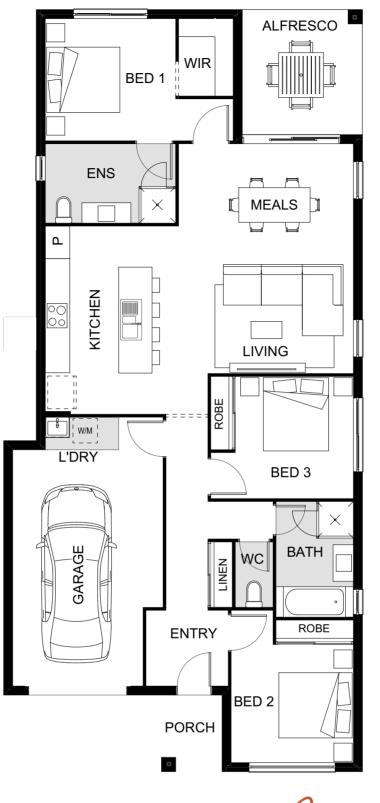


Double garage



OPTION B Separate laundry and walk-in pantry



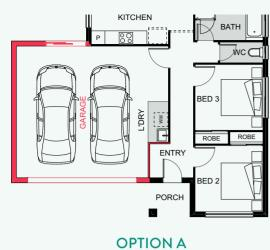


₿3	<u> </u>			
		BED 1	3.2 x 3.0	
人つ	s ⇔ ; 1	BED 2	3.0 x 2.9	5
Ξ Ζ	1	BED 3	3.0 x 2.9	
LENGTH 18.7m WIDTH 8.8m		ALFRESCO	3.1 x 3.0	/
		MEALS	4.3 x 2.5	
total floor area 148.82m ²		KITCHEN	4.6 x 3.2	
		LIVING	4.3 x 3.1	
min. frontage		GARAGE	5.8 x 3.7	



This versatile home features an open-plan kitchen, living and dining room flowing on to a spacious alfresco area, making indoor-outdoor living a breeze. Designed with privacy in mind, the master bedroom features a walk-in robe and well-appointed ensuite.

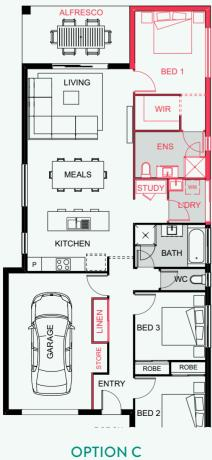
MIAMI 139 OPTIONS



Double garage



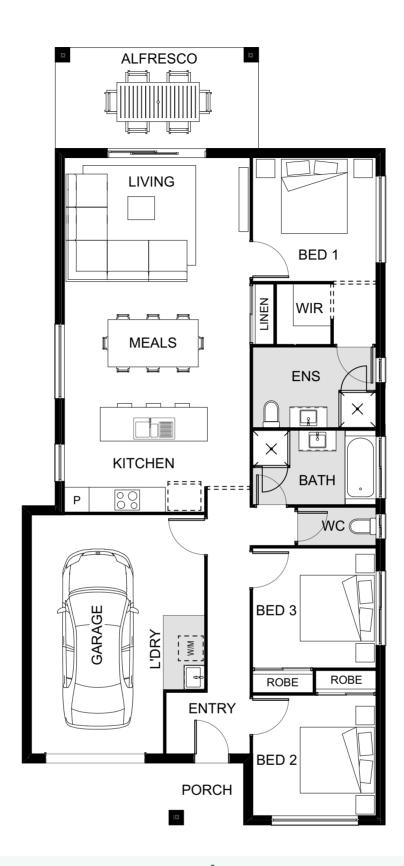
OPTION B Grand alfresco



Separate laundry and study



LUMA MIAMI 139



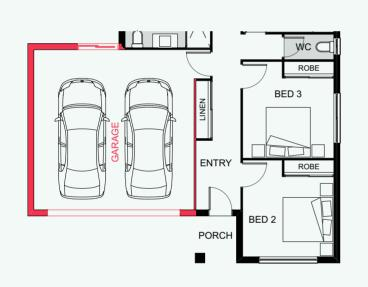
⊜3 ⇔ 1			
≡ J	J	BED 1	3.0 x 3.0
人う	E 1	BED 2	3.0 x 2.9
🚔 Z		BED 3	3.0 x 2.9
LENGTH 18.9m WIDTH 8.8m		ALFRESCO	4.9 x 2.5
		MEALS	4.5 x 2.5
total floor area 144.20m²		KITCHEN	3.4 x 2.5
		LIVING	4.5 x 3.0
min. frontage		GARAGE	5.8 x 3.2

The spacious outdoor alfresco living area is the star of this home design, making all year round entertaining a breeze! The design features an open-plan kitchen, living and dining area that spills out to the alfresco, ensuring there is sufficient flow between indoor and outdoor living. The spacious master suite has a luxurious walkin robe and ensuite making it the perfect retreat to escape to.


MIAMI 186 OPTIONS



OPTION A Alternate kitchen and walk-in pantry layout



OPTION B Double garage







₿4	₽ 2	BED 1	3.8 x 3.1
		BED 2	3.3 x 2.9
≙ 2	章 1	BED 3	3.3 x 2.9
		BED 4	3.0 x 2.7
LENGTH 23.4m WIDTH 8.8m		ALFRESCO	3.4 x 3.2
		MEDIA	3.3 x 3.2
total floor area 187.50m ²		MEALS	4.2 x 2.5
		KITCHEN	3.1 x 2.6
min. frontage		LIVING	4.2 x 3.8
		GARAGE	5.8 x 3.3

This home boasts two separate living areas, giving everyone the space they need. This clever home fits four bedrooms and two bathrooms, plus a luxe walk-in pantry. When you need a little 'me' time, head to your spacious master suite, complete with ensuite and walk-in robe.

CLOVELLY 157 OPTIONS





OPTION B Separate laundry and walk-in pantry in lieu of bedroom 4



OPTION C Corner stacker doors







٩

KITCHEN

ROBE

>

BATH

ROBE

Bright, breezy and versatile, this impressive home is perfect for a busy couple or young family. The living and dining area opens onto the alfresco, with the option of adding postless stacker doors to seamlessly bring the outside in. You'll love the spacious stone island bench in the kitchen, where family and friends can pull up a stool for a chat, while you cook up a storm. If you love relaxed entertaining, this home is the perfect design for you!

MIN. FRONTAGE 10m

Å

sions may vary depending on façade style. Images and plans are not to scale. Furniture including desks and study nooks are illustrative only and are not included. ngs for scaled floor plan. Please contact a New Home Consultant for further information. All plans are co

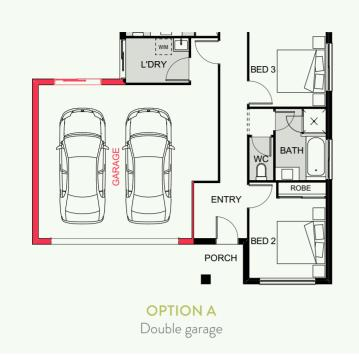
4.0 x 3.5

5.8 x 3.3

LIVING

GARAGE

CLOVELLY 168 OPTIONS

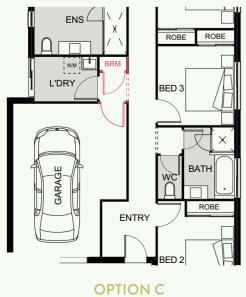








Alternate kitchen



Broom cupboard





-
1

a 4	1	BED 1	3.6 x 2.9
⊢ +		BED 2	3.0 x 2.9
人 つ	F 1	BED 3	3.0 x 2.9
Ξ Ζ		BED 4	3.0 x 2.9
LENGTH 22.3m WIDTH 8.8m TOTAL FLOOR AREA 178.79m ² MIN. FRONTAGE 10m		ALFRESCO	3.7 x 3.0
		MEALS	3.9 x 3.5
		KITCHEN	3.4 x 3.0
		LIVING	4.0 x 3.7
		GARAGE	5.8 x 3.3

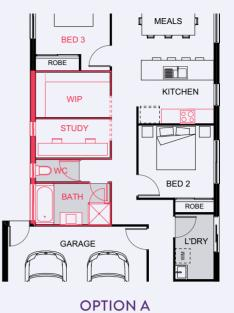


This cleverly designed home features an open-plan kitchen, living and dining area that spills out to the alfresco to create a relaxed hub for spending quality time with family and friends. At the end of the day, retreat to your spacious master bedroom with its own private ensuite including a luxuriously oversized shower.

METRO 192 FAÇADES & OPTION



HAMPTONS FAÇADE • EXCLUSIVE TO METRO 192



Study and walk-in pantry in lieu of bedroom 4

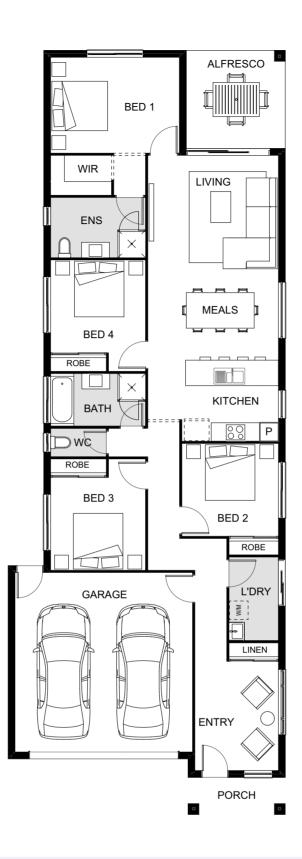


CLASSIC FAÇADE • EXCLUSIVE TO METRO 192



CLASSIC + FAÇADE • EXCLUSIVE TO METRO 192





₿4	E 1	BED 1	4.2 x 3.1
		BED 2	3.1 x 3.0
≜ 2	肁 2	BED 3	3.1 x 3.0
		BED 4	3.1 x 3.0
LENGTH 23.5m WIDTH 9.0m TOTAL FLOOR AREA 191.36m ²		ALFRESCO	3.2 x 3.2
		MEALS	4.2 x 2.5
		KITCHEN	3.1 x 3.0
MIN. FRONTAGE		LIVING	4.2 x 3.7
		GARAGE	5.8 x 5.7

With a spacious living area and four large bedrooms, you'll love the space and layout of this stunning Metro 192 home design! The open-plan kitchen, living and dining areas spill out to an outdoor alfresco making entertaining family and friends easy. The private master suite is situated at the end of the home, making it an ideal sanctuary to retreat to after a busy day! Ideal for a growing family, there's room for everyone to enjoy this beautiful home!

LUMA

FOR 10 METRE LOT FRONTAGE

Now that you've chosen the perfect floor plan for you and your family, it's time to select the façade for your brand new home. Designed for maximum street appeal, there are seven stunning façades to choose from. Which one reflects your style?





20 The classic façade is the standard included façade. All other façade options are available at an additional cost. Computer generated images are for illustrative purposes and are to be used as a guide only. Images may feature non-standard items that are not included. The landscaping, decking, fencing, driveway, front doors and external wall lights are decorative only.







LUMA RANGE FOR

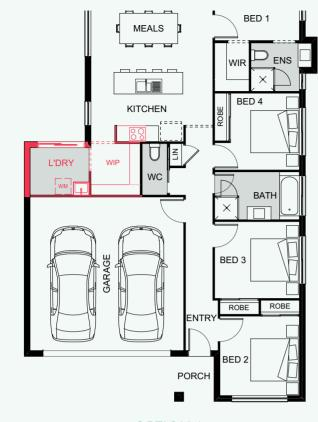
LOT FRONTAGE

Luma by Hallmark provides a brilliant range of floor plans designed to sit perfectly on a lot with a 12.5 metre frontage. You'll be spoilt for choice with our flexible range of home designs, not to mention our latest selection of beautiful façades for you to choose from. Discover a look that you'll love on pages 54 and 55.





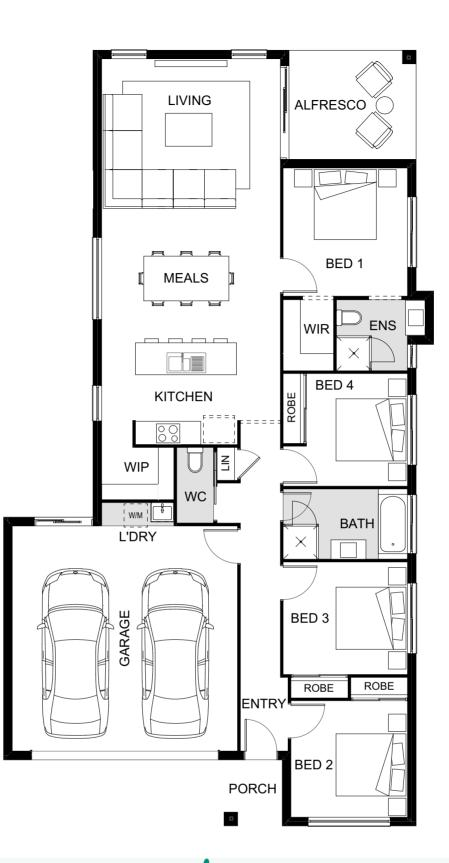
MIAMI 175 OPTION



OPTION A Walk-in pantry and alternate laundry








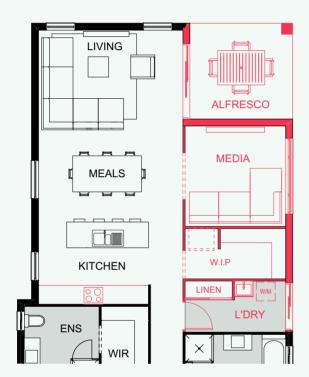
8

<u>⊜</u> 4 <u>म</u> 1	BED 1	3.3 x 3.2	
⊢		BED 2	3.0 x 3.0
占 2	⊜ 2	BED 3	3.2 x 2.9
Ξ		BED 4	2.9 x 2.6
LENGTH 20.0m WIDTH 11.1m TOTAL FLOOR AREA 175.11m² MIN. FRONTAGE 12.5m		ALFRESCO	3.3 x 2.8
		MEALS	4.6 x 2.5
		KITCHEN	3.5 x 3.0
		LIVING	4.6 x 4.4
		GARAGE	5.8 x 5.8


This stunning home design has ample space for everyone to kick back and relax. The large open-plan kitchen, living, and dining allows the family to come together or to do their own thing! The generous outdoor alfresco area is perfect for Queensland lifestyles and makes outdoor living a breeze. The stylish kitchen with a large walk-in pantry and island bench is at the heart of the home, making entertaining so easy! The spacious and private master suite features a large walk-in robe and ensuite making it the perfect secluded sanctuary.

MIAMI 189 OPTIONS





OPTION B Laundry upgrade and walk-in pantry





LUMA MIAMI 189



TH	
TH	
THE	
12.4 220	
The second second second	
T Local Superson	
T Lossesses	
and the summer	
The second second	
TUTTT	
TITT	
A STATE OF ST	

	⊜4 ⇔2	BED 1	3.5 x 3.1
₩4		BED 2	3.0 x 3.0
		BED 3	2.9 x 3.0
≜ 2	≜ 2 🛱 2	BED 4	2.9 x 2.6
			3.3 x 3.0
LENGTH 22.5 m WIDTH 10.6 m		MEDIA	3.2 x 3.2
total floor area 191.82m ²		MEALS	4.6 x 2.5
		KITCHEN	3.5 x 3.0
MIN. FRONTAGE		LIVING	4.6 x 3.2
		GARAGE	5.8 x 5.8

The entrance to this home creates a stunning first impression as you take in the full length of this expansive design. The gourmet kitchen sits perfectly between the living, dining, and media rooms, making it the perfect design to entertain guests. The spacious alfresco is ideal for outdoor living and entertaining in Queensland. The large master suite is the perfect retreat, complete with walk-in robe and ensuite.

All plans are copyright, no part may be used, reproduced or copied by any means or in any form without the prior permission of the copyright owner. Plans are subject to change without notice. Dimensions may vary depending on façade style. Images and plans are not to scale. Furniture including desks and study nooks are illustrative only and are not included. Refer to working drawings for scaled floor plan. Please contact a New Home Consultant for further information.

MIAMI 208 OPTION



Activity in lieu of media and alternate kitchen layout





LUMA MIAMI 208



₿4	四 2	BED 1	4.0 x 3.2
		BED 2	3.0 x 3.0
≜ 2	⊜ 2	BED 3	3.0 x 3.0
		BED 4	3.0 x 3.0
		ALFRESCO	4.1 x 3.0
LENGTH 22.3m WIDTH 11.0m		MEDIA	4.0 x 3.4
		MEALS	4.7 x 3.0
TOTAL FLOOR AREA		KITCHEN	4.0 x 3.4
212.31m ²		LIVING	4.7 x 3.7
MIN. FRONTAGE		STUDY	2.5 x 0.6
12.5m		GARAGE	5.8 x 5.8

208

The kitchen is at the heart of this striking home, perfectly positioned between the media room and living and dining areas. You'll love the large walk-in pantry connected to the laundry. Ideal for growing families, there's ample room to relax in the master suite with a walk-in robe and ensuite, while the kids' bedrooms are just a few steps away.

All plans are copyright, no part may be used, reproduced or copied by any means or in any form without the prior permission of the copyright owner. Plans are subject to change without notice. Dimensions may vary depending on façade style. Images and plans are not to scale. Furniture including desks and study nooks are illustrative only and are not included. Refer to working drawings for scaled floor plan. Please contact a New Home Consultant for further information.

TRINITY 176 OPTION



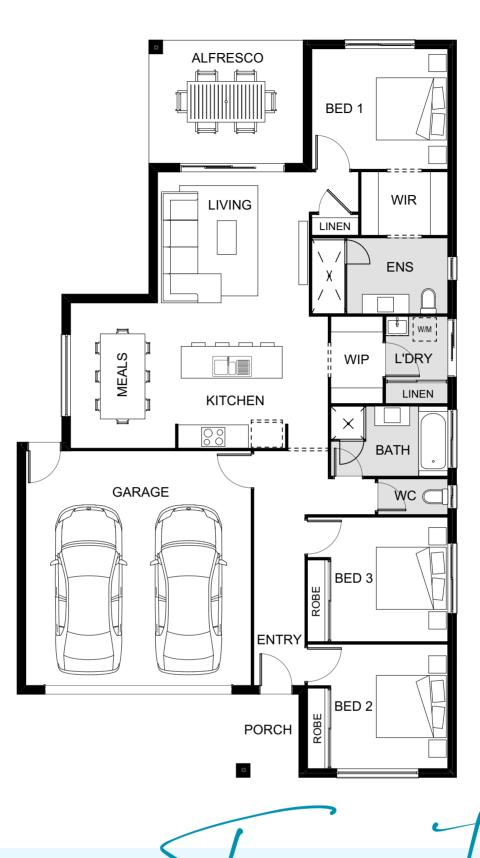






MHOL

LUMA TRINITY 176

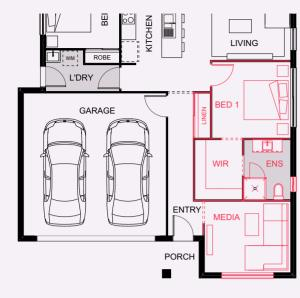


	<u> 목</u> 1		
₿3		BED 1	3.5 x 3.1
≜ 2	₽ 2	BED 2	3.2 x 3.0
		BED 3	3.2 x 3.0
LENGTH 19.0m WIDTH 11.3m		ALFRESCO	4.0 x 3.2
		MEALS	3.7 x 2.7
total floor area 175.74m ² MIN. FRONTAGE 12.5m		KITCHEN	3.0 x 2.8
		LIVING	3.9 x 3.5
		GARAGE	6.0 x 5.8


Spacious living is right at the heart of this stunning home design. The open-plan kitchen, dining and living area is located in the centre of the home, making this home design perfect for entertaining. The generous alfresco area allows for year-round outdoor living, perfect for the Queensland lifestyle. The stylish kitchen is centrally located with a walk-in pantry that flows through to the laundry — perfect for the busy family. The private master suite is located at the rear of the home and boasts a large walk-in robe and ensuite.

176

MANLY 186 OPTION

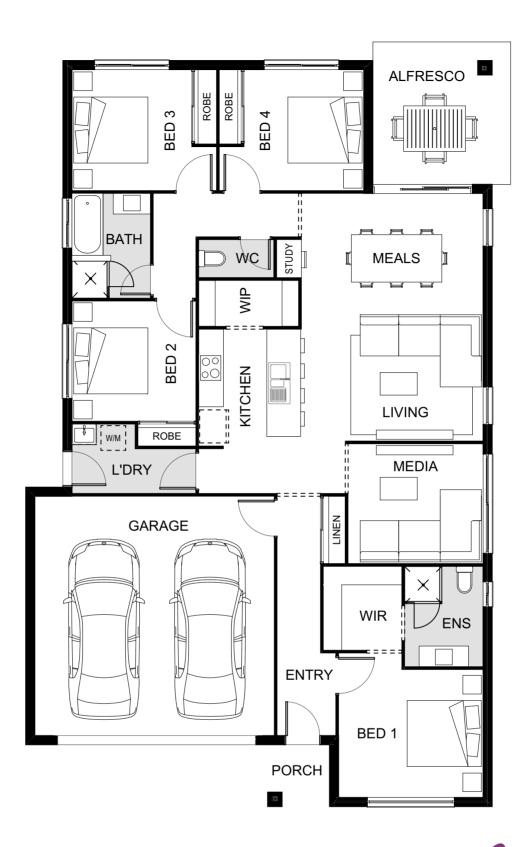


OPTION A Flip media / bedroom 1 option









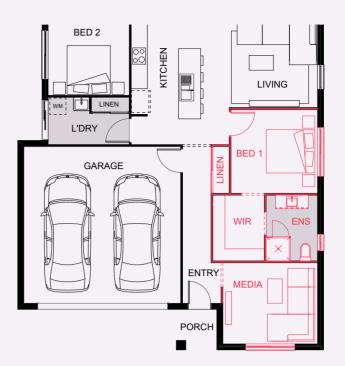
₿4		BED 1	3.5 x 3.1
	·,, ∠	BED 2	3.0 x 2.9
≜ 2	₽ 2	BED 3	2.9 x 2.9
		BED 4	2.9 x 2.9
		ALFRESCO	3.3 x 3.5
LENGTH 18.1m WIDTH 11.3m TOTAL FLOOR AREA 186.22m ²		MEDIA	3.3 x 2.9
		MEALS	4.0 x 2.5
		KITCHEN	2.8 x 2.5
		LIVING	4.0 x 3.5
MIN. FRONTAGE		STUDY	0.9 x 0.6
12.5m		GARAGE	5.8 x 5.8

The thoughtfully designed layout of the Manly 186 makes living a breeze. Sure to become the heart of your beautiful new home, you'll love the practical kitchen layout, complete with a generous stone island bench. There's also a cleverly positioned study that's ideal for a home office or homework space for the kids. Sit back and watch your favourite Netflix series in the media room, or relax in the privacy of your master bedroom with separate walk-in robe and ensuite.

MANLY 200 OPTIONS

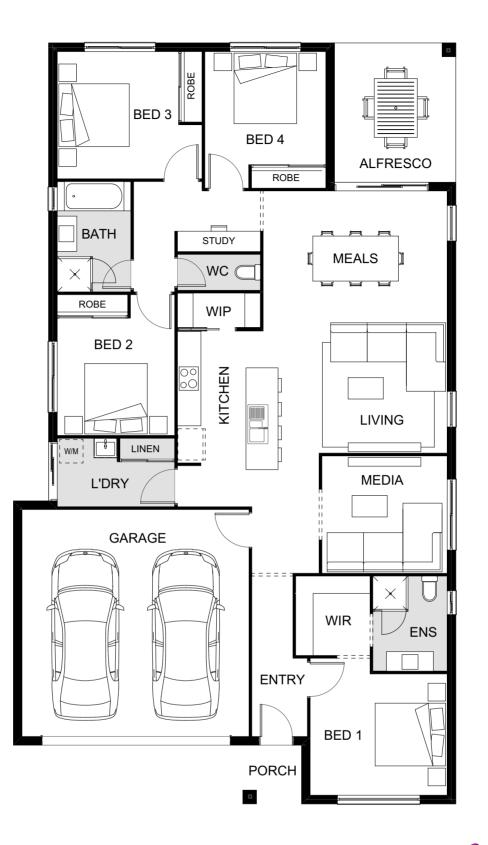


Extended walk-in pantry in lieu of study nook



OPTION B Flip media / bedroom 1 option







\sim 1 \sim		BED1
⊜4	₽₽ Z	BED 2
å 2 ⊜ 2		BED 3
	肁 2	BED 4
		ALFRESCO
LENGTH 19.4m WIDTH 11.3m TOTAL FLOOR AREA 200.36m ² MIN. FRONTAGE 12.5m		MEDIA
		MEALS
		KITCHEN
		LIVING
		STUDY
		GARAGE

The open-plan living areas and alfresco create a central hub that adds to the spacious feel of this home. Designed with convenience in mind, it's just a few steps from the garage to the large kitchen island bench and walk-in pantry — perfect for unpacking the groceries. There's also a separate media room where the family can enjoy movie night, plus a handy study area for the kids to share. Need to get away from it all? The master suite offers a secluded sanctuary at the front of the home.

All plans are copyright, no part may be used, reproduced or copied by any means or in any form without the prior permission of the copyright owner. Plans are subject to change without notice. Dimensions may vary depending on façade style. Images and plans are not to scale. Furniture including desks and study nooks are illustrative only and are not included. Refer to working drawings for scaled floor plan. Please contact a New Home Consultant for further information.

3.5 x 3.1

3.0 x 3.0 3.3 x 3.1 3.1 x 2.9

3.6 x 3.1

3.2 x 3.0

4.7 x 3.0

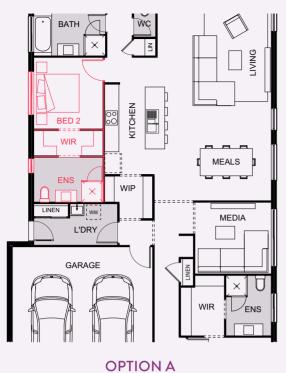
3.5 x 2.6

3.7 x 3.7

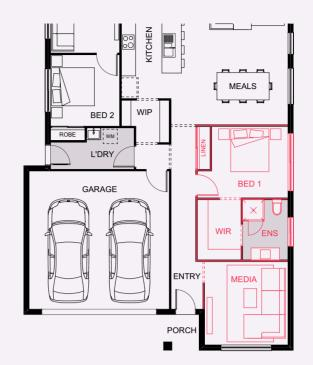
2.1 x 0.5

5.8 x 5.8


MANLY 223 OPTIONS

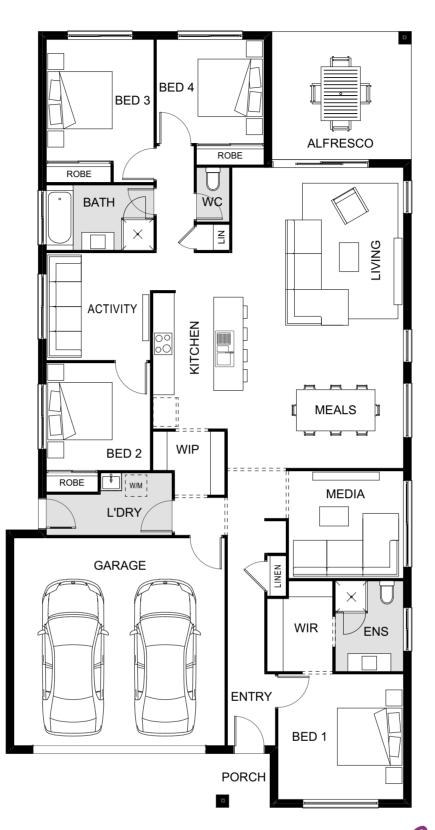


Guest suite in lieu of activity



OPTION B Flip media / bedroom 1 option





	1		
	ž	1	
	3	т	
1			

	BED 1	
₿4	≤4 = 3	BED 2
		BED 3
å 2 ⊜ 2	BED 4	
		ALFRESCO
LENGTH 21.6m WIDTH 11.3m TOTAL FLOOR AREA 223.23m ² MIN. FRONTAGE 12.5m		ACTIVITY
		MEDIA
		MEALS
		KITCHEN
		LIVING
		GARAGE

This home is a true family home with its spacious openplan design. Featuring a large living area that flows on from the gourmet kitchen, and a generous alfresco at the rear, entertaining family and friends will be nothing short of easy in the Manly 223. The master suite offers a private and peaceful sanctuary located at the front of the home away from the other three bedrooms and is complemented with a spacious walk-in robe and adjoining ensuite. The home features separate activity and media rooms, making it ideal for growing families.

All plans are copyright, no part may be used, reproduced or copied by any means or in any form without the prior permission of the copyright owner. Plans are subject to change without notice. Dimensions may vary depending on façade style. Images and plans are not to scale. Furniture including desks and study nooks are illustrative only and are not included. Refer to working drawings for scaled floor plan. Please contact a New Home Consultant for further information.

3.5 x 3.5

3.0 x 2.9 3.4 x 3.0 3.0 x 2.9

3.9 x 3.6

3.0 x 2.9

3.2 x 3.0

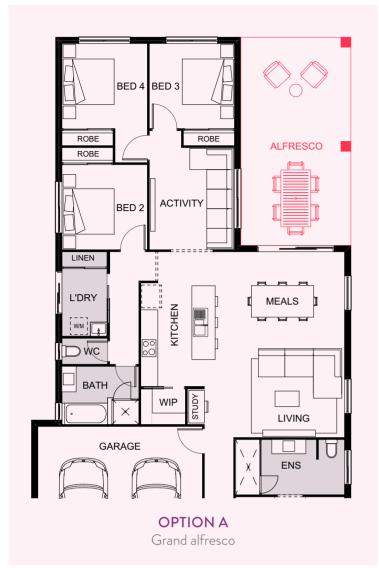
4.0 x 3.5

3.8 x 3.0

4.9 x 4.0

5.9 x 5.8

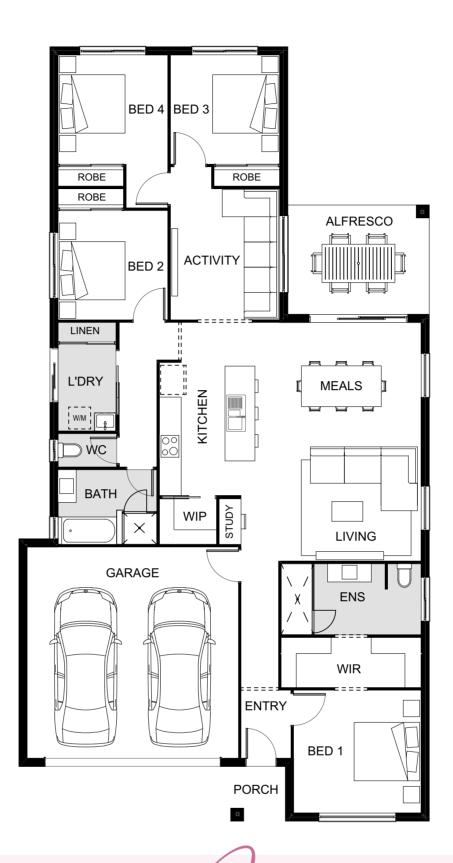
COVE 202 OPTION







LUMA COVE 202

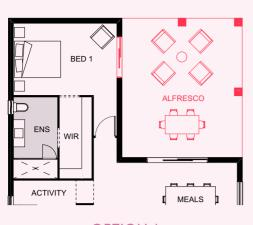


	2	BED
≝4	₽ 2	BED
		BED
≜ 2	₽ 2	BED
		ALF
LENGTH 21.2m WIDTH 11.3m		ACT
		MEA
TOTAL FLOOR AREA		KITC
201.9	92m ²	LIVII
MIN. FRONTAGE		STU
	5m	GAR

BED 1	3.5 x 3.4
BED 2	3.0 x 3.0
BED 3	3.0 x 3.0
BED 4	3.0 x 3.0
ALFRESCO	3.9 x 3.0
ACTIVITY	3.6 x 3.0
MEALS	3.9 x 3.0
KITCHEN	3.7 x 3.4
LIVING	3.9 x 3.5
STUDY	1.3 x 0.6
GARAGE	5.8 x 5.8

Featuring a luxuriously sized walk-in robe and a beautiful ensuite, the private master bedroom in this home is made for relaxing at the end of the day. The gourmet kitchen with walk-in pantry and handy study nook adjoins the open-plan living and dining area, which spills out onto the alfresco. There's a cleverly positioned activity room in the kids' bedroom zone, plus an oversized laundry with plenty of linen storage — perfect for the busy family.


COVE 217 OPTIONS



OPTION A Grand alfresco



Walk-in pantry and powder room in lieu of study nook





LUMA COVE 21



⊜4	四 2	
≜ 2	章 2	
LENGTH WIDTH		
total floor area 217.47m ²		

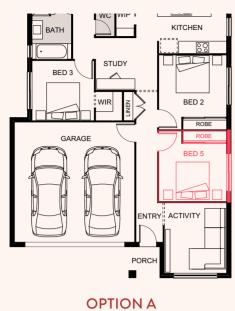
MIN. FRONTAGE

12.5m

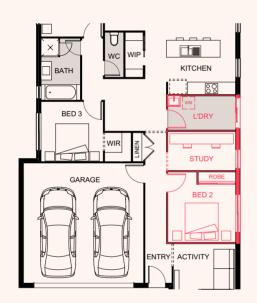
BED 1	4.6 x 3.2
BED 2	3.1 x 3.0
BED 3	3.1 x 3.0
BED 4	3.1 x 3.0
ALFRESCO	5.3 x 3.0
ACTIVITY	4.1 x 2.8
MEALS	3.6 x 3.0
KITCHEN	3.6 x 3.4
LIVING	3.6 x 3.6
STUDY	2.5 x 0.6
GARAGE	5.8 x 5.8

With a massive alfresco flowing out from the open-plan living area, this home is just for lazy days spent with friends and family. The gourmet kitchen has a walk-in pantry connected to an oversized laundry. There's also a handy study nook near the kitchen, so it's easy to keep an eye on the kids when they do their homework. The separate activity room is the perfect spot to enjoy a movie, while the private master suite features an ensuite, separate toilet and huge walk-in robe.

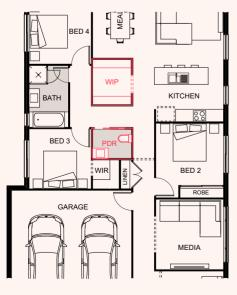
BANKSIA 216 OPTIONS



Bedroom 5 in lieu of media room

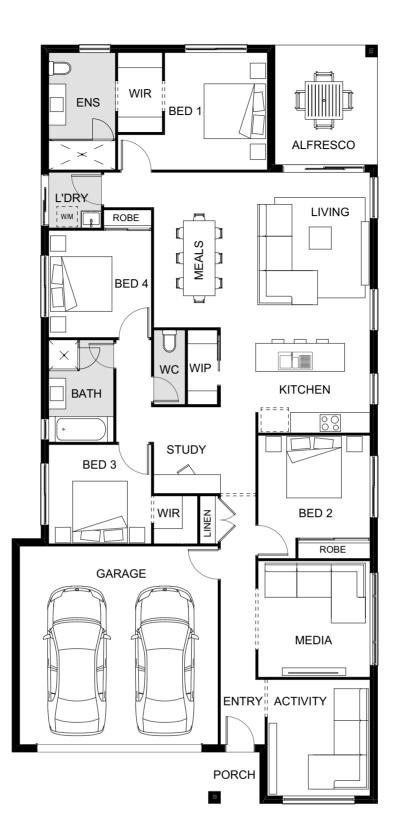


OPTION B Laundry / study alternative in lieu of media room



OPTION C Walk-in pantry and powder room in lieu of study





₿4	⇔ 3	
≜ 2	⊜ 2	
LENGTH 22.2m WIDTH 10.7m		

total floor area **215.90m**² MIN. FRONTAGE

min. frontage

BED 1	3.4 x 3.0
BED 2	3.3 x 3.0
BED 3	3.0 x 2.9
BED 4	3.1 x 3.0
ALFRESCO	3.5 x 3.0
ACTIVITY	3.4 x 3.0
MEDIA	3.4 x 3.3
MEALS	4.5 x 2.4
KITCHEN	3.3 x 3.0
LIVING	4.6 x 3.9
STUDY	1.9 x 1.5
GARAGE	5.8 x 5.8





With three separate living areas, you'll love the space and freedom this beautiful home has to offer. The large living and dining area opening on to an alfresco makes entertaining family and friends easy, while the centrally located study creates the perfect home office. Complete with a media room and kids activity room, there's plenty of space for everyone to do their own thing or come together as a family. This stunning home is sure to impress!

BANKSIA 229 OPTION



OPTION A Guest suite in lieu of activity room







₿4	₽ 3	
≜ 2	₽ 2	
LENGTH 22.2 m WIDTH 11.3 m		

TOTAL FLOOR AREA

 $228.54m^{2}$

min. frontage

BED 3 3.0 x 2.9 BED 4 3.0 x 3.0 ALFRESCO 3.9 x 3.7 ACTIVITY 3.0 x 3.0 MEDIA 3.8 x 3.3 MEALS 4.2 x 3.0 KITCHEN 3.8 x 3.0 LIVING 3.9 x 4.5 STUDY 1.9 x 1.5 GARAGE 5.8 x 5.8

3.6 x 3.4

3.0 x 3.0

BED 1

BED 2



This beautiful, spacious home offers all the room a growing family needs to relax in style. A spacious living and dining, as well as separate media and activity rooms mean that no one has to compromise on space. This bright and airy home has it all. A generous stone island bench and large walk-in pantry in the open-plan kitchen make this home a real family favourite!

BYRON 216 OPTION



Grand alfresco





LUMA BYRON 216



₿4	曲 3	
≜ 2	₽ 2	
LENGTH 23.0 m WIDTH 11.3 m		
TOTAL FLOOR AREA		

216.40m²

MIN. FRONTAGE

12.5m

BED 2	3.0 x 3.0
BED 3	3.0 x 3.0
BED 4	3.0 x 2.9
ALFRESCO	3.3 x 3.1
ACTIVITY	4.0 x 3.6
MEDIA	3.5 x 3.5
MEALS	3.6 x 1.9
KITCHEN	3.8 x 3.4
LIVING	4.1 x 3.8
STUDY	1.8 x 0.6
GARAGE	5.8 x 5.8

3.4 x 3.1

BED 1



This stunning home has a fantastic flow throughout. You'll love the versatility of three separate living areas, plus the option to relax outdoors on the alfresco. A beautiful kitchen with a stone island bench and a large walk-in pantry provides easy access to the laundry. The kids' zone includes three bedrooms centred around an activity room and handy walk-in linen cupboard with ample storage. The master suite features a generous walk-in robe and ensuite.

BRONTE 231 OPTION



OPTION A Guest suite in lieu of activity and laundry extension and store addition







Shere a

LUMA BRONTE 231



S. Common	
	C (L

⊜4	母 3	E
≜ 2	a 2	B B A
LENGTH 22.4 m WIDTH 11.3 m		A
total floor area 230.42m^2		٨
230.4	42m²	K

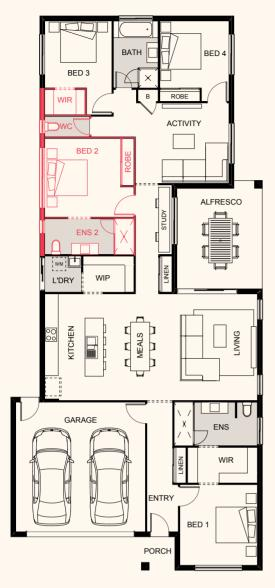
MIN. FRONTAGE
12.5m

BED 1	4.6 x 3.2
BED 2	3.3 x 3.0
BED 3	3.0 x 3.0
BED 4	3.0 x 3.0
Alfresco	5.3 x 3.0
ACTIVITY	3.9 x 2.7
MEDIA	3.5 x 3.4
MEALS	3.4 x 2.3
KITCHEN	3.7 x 3.0
LIVING	5.3 x 3.8
GARAGE	6.0 x 5.8

231

The master suite is the star of the show in this home! The spacious bedroom, luxurious walk-in robe and oversized ensuite makes it the perfect retreat to escape to at the end of a busy day. The contemporary kitchen features a walk-in pantry conveniently connected to the laundry, while the living and meals area spills out onto a large alfresco. With a separate media room and versatile activity room, this gorgeous home leaves nothing to be desired.

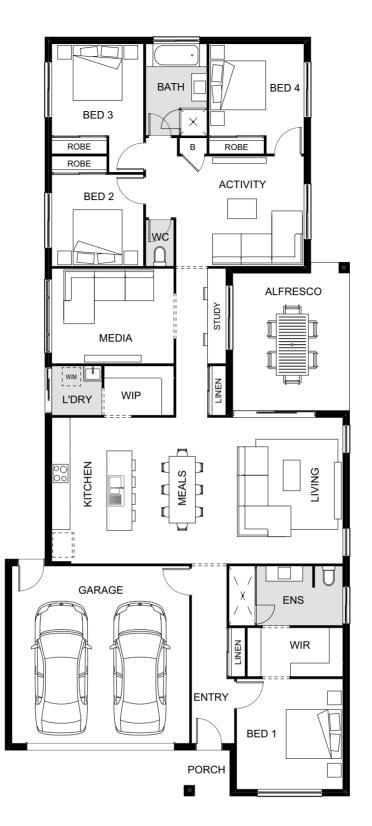
BONDI 240 OPTION



OPTION A Guest suite in lieu of media room







₿4	₽ 3	
<u></u> ≜ 2	₽ 2	
LENGTH 24.8 m WIDTH 11.3 m		
total floor area 238.71m ²		

MIN. FRONTAGE

12.5m

BED 2	3.0 x 3.0
BED 3	3.0 x 3.0
BED 4	3.1 x 3.0
ALFRESCO	4.5 x 3.8
ACTIVITY	4.2 x 3.6
MEDIA	4.0 x 3.1
MEALS	4.8 x 3.0
KITCHEN	4.8 x 3.0
LIVING	4.8 x 3.5
STUDY	3.1 x 0.6
GARAGE	5.8 x 5.8

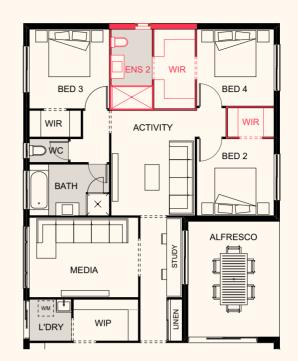
BED 1 3.6 x 3.5

A centrally positioned alfresco makes this home a light-filled haven. It features a gourmet kitchen perfect for keen home cooks, and a handy walk-in pantry conveniently adjoins the laundry — who doesn't love a little multi-tasking? Enjoy movie nights in the media room, while the kids have their own activities zone that can be transformed into a rumpus, study or playroom. At the front of the home, the master bedroom features a walk-in robe and ensuite.


BONDI 250 OPTIONS

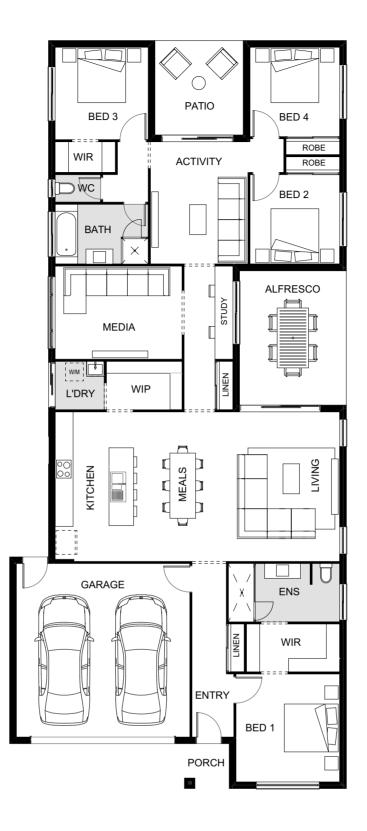


OPTION A Bedroom 5 in lieu of patio



OPTION B Guest suite in lieu of patio





₿4	⊞ 3		
≜ 2	全 2		
LENGTH 25.0m WIDTH 11.3m			
total floor area 250.06m ²			
MIN. FRONTAGE			

BED 1	3.6 x 3.5
BED 2	3.0 x 3.0
BED 3	3.1 x 3.1
BED 4	3.0 x 3.0
ALFRESCO	4.5 x 3.6
ACTIVITY	4.1 x 3.3
MEDIA	4.2 x 3.1
MEALS	5.0 x 2.9
KITCHEN	5.0 x 2.9
LIVING	5.0 x 3.7
PATIO	3.0 x 3.2
STUDY	3.1 x 0.6
GARAGE	5.8 x 5.8

Ideal for families, this spacious home has everything you need and more! The living and dining area opens onto a central, private alfresco, making it perfect for entertaining friends. The spacious kitchen has a walkin pantry connected to the laundry, while the separate media room is perfect for movie night. The kids will love the separate bedroom zone, centred around an activity room with its own patio. Featuring a large walk-in robe and ensuite, the master suite is a secluded sanctuary.

LUMA

FOR 12.5 METRE LOT FRONTAGE

Our gorgeous range of Luma façades has been designed to complement your choice of floor plan perfectly. Inspired by the latest trends in contemporary architecture, you can mix and match from eight luxurious looks to create your ultimate dream home.







The classic façade is the standard included façade. All other façade options are available at an additional cost. Computer generated images are for illustrative purposes and are to be used as a guide only. Images may feature non-standard items that are not included. The landscaping, decking, fencing, driveway, front doors and external wall lights are decorative only.














o d STAY

FOLLOW US

Keep up with our latest news on Facebook and Instagram.



HAPPY HALLMARK CLIENTS

Nothing makes us happier than getting great feedback!

ፚፚፚፚ

"Home Sweet Home! As first time builders we couldn't have asked for a more positive experience from start to finish. The quality was top notch." ветн

ፚፚፚፚ

"Absolutely stoked. We are very happy with our build. Every time someone new comes over, they are in awe. From the beginning to the end, the service was exceptional." ANDRE AND JONATHON

ፚፚፚፚ

"We recently completed our 5th build with Hallmark Homes (over a 15 year period). Their quality and professionalism just keep getting better." KERRIE

"We were so impressed with Hallmark Homes, their costing, and the quality of workmanship we decided to build with them again." JEN AND ALEX

GET IN TOUCH

hallmarkhomes.com.au 1300 326 515

Photography, computer generated images and floor plans are for illustrative purposes only and should be used as a guide only. Computer generated images and floor plans are not to scale and may vary slightly depending on the selected floor plan. Photography is for illustrative purposes only and may feature non-standard items that are not included in the Harmony or Inspire Inclusions Ranges. Decorative items such as furniture, homewares and some appliances are not included. Pricing, materials, suppliers and specifications may be subject to change without notice. For full Terms & Conditions, our latest price list and inclusions please contact a New Home Consultant. Advertised prices are for the Hallmark Homes Greater Brisbane building area. Surcharges may apply outside this area. Hallmark Homes Pty Ltd ABN 57 007 959 524. QBCC 23846.



A REALITY

MAKE YOUR

 \wedge

Building a new home is one of life's most exciting milestones. But it's also one of life's biggest decisions, so it's not to be taken lightly. Hallmark Homes have a long history of stability and a flawless record.

We're passionate about building beautiful homes and genuinely care about our customers. We think it shows in everything we do, from the smooth building process to the superb quality finishes in all our homes.

> HALLMARKHOMES.COM.AU 1300 326 515

