

Your place to grow









INTRODUCING NEST BY HALLMARK

As the name suggests, Nest by Hallmark has been specially created for growing families looking to settle into their forever home now — with plenty of room for everyone to spread their wings in the future.


At Hallmark Homes, we saw a genuine need for an innovative range of flexible, family-friendly home designs that represent awesome value for money. After all, just because you have a growing family, doesn't mean you can't live your life in a stylish, cleverly designed home that offers the luxury you deserve.


As a family-owned business with over 40 years' experience, we know how to tick all the boxes when it comes to creating a functional, stylish, spacious home that can take you from toddlers to teenagers — without moving house! At Hallmark, we've built thousands of gorgeous homes for South East Queenslanders. In fact, family is at the heart of everything we do.

So if you're looking for your place to grow, experience the love and laughter of family life with Nest by Hallmark.











Happy with Hallmark

At Hallmark Homes, we have one simple goal — to make you happy. We want you to love everything about your new home and the way we built it. We know you've worked hard to get to this point, so now is the time to choose a builder you can truly count on.

Recognised as one of South East Queensland's most trusted builders, we go to great lengths to understand your individual needs, always delivering a high level of personal service. We genuinely care about our customers, and we think it shows in everything we do, from the smooth building process to the renowned level of workmanship and superb quality finishes in all of our homes.

Quite simply, it's our job to get it right. And because we've been building quality family homes since 1982, we really know our stuff. Just ask some of our past customers why they keep coming back to Hallmark again and again. We're passionate about giving you more home for your money. And that's why we know you'll be happy you built with Hallmark!

3



Flexible family living at its finest

Because no two families are the same, Nest by Hallmark has been designed with lots of different lifestyle needs in mind. We've created a collection of single and doublestorey flexible floor plans, that let you customise your home to suit the way your family lives.


Our designers have redefined family living, by thinking outside the box to come up with an exciting range of premium home designs, and stylish façade options to choose from. Featuring clever 'zoned living', there's plenty of room for everyone to enjoy their own space — even as your family grows. In fact, all Nest homes have custom modules that you can switch in and out, depending on what's important to you and your family.

So how does it work? First, choose the floor plan that suits your family best. Then, you can either go with that plan as is, or modify the design by switching in one of the custom modules. It's easy, it's affordable, and it's all ready to roll!

Live the family life you've always wanted, sooner than you ever expected. Nurture your family's dream with Nest by Hallmark.









Discover your new home

						_			
LOT WIDTH	HOUSE NAME	FLOOF M²	R AREA SQ	BEDS	BATHS ∰	GARAGE	LIVING	STUDY 星	PG
	SINGLE-STOREY								
	Birch 245	248.30	26.72	4	2	2	3	1	10
	Cedar 255	254.53	27.39	4	2	2	3	•	12
14m	Tallowwood 261	260.83	28.07	4	2	2	3	1	14
14m	Willow 251	250.53	26.96	4	2	2	3	1	16
	Willow 267	266.94	28.73	4	2	2	3	1	18
			1	4m Façade Optio	ns				20
	Willow 287	286.90	30.88	4	2	2	3	1	24
	Maple 234	238.06	25.62	4	2	2	2	1	26
16m	Linden 261	261.63	28.16	4	2	2	3	1	28
IOM	Cedar 263	263.65	28.37	4	2	2	3	1	30
	Willow 303	302.45	32.55	4	2	2	3	2	32
		16m Façade Options 3					34		
	Myrtle 278	278.49	29.97	4	2	2	3	1	38
18m	Magnolia 303	303.00	32.61	4	2	2	3	1	40
ЮП	Willow 326	326.45	35.14	4	2	2	3	2	42
				18m Façade Optic	ons				44
	DOUBLE-STOREY								
10m	Outlook 287	287.55	30.95	4	2.5	2	3	2	48
14m	Grande 359	361.94	38.96	5	3	2	3	1	50

Nest Range for 14m lot Frontage

Nest by Hallmark offers an extensive selection of home designs created specifically to suit lots with a 14m frontage. Once you have chosen the home design that best suits your lifestyle, view our stunning range of façades on pages 20 and 21. There's sure to be a façade style that best suits you and your family!

Birch 245

The Birch 245 is an open-plan single-storey home design best suited to a 14m lot frontage. The spacious media room, kids' rooms and activity zone is cleverly designed to be located at one end of the home. The private master suite is spacious with a walk-in robe and ensuite. The open-plan living and dining room is overlooked by the gourmet kitchen with an island bench and walk-in pantry. This home has been thoughtfully designed for the growing family.

Bed 1	4.6 x 3.4
Bed 2	3.4 x 2.9
Bed 3	3.6 x 2.9
Bed 4	3.9 x 2.9
Meals	5.0 x 2.5
Kitchen	5.0 x 3.0
Media	4.6 x 3.5
Living	5.0 x 3.5
Activity	4.2 × 2.9
Study	1.7 × 0.9
Alfresco	3.4 x 3.0
Garage	5.8 x 5.8

total floor area 248.30m²

MIN. FRONTAGE

LENGTH 24.0m • WIDTH 12.8m

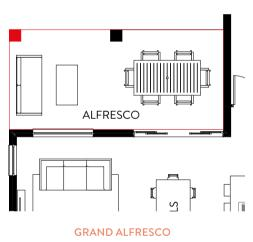
BEDS 4

GARA(

RAGE 2 BATHS 2 STUDY 1







Cedar 255

The Cedar 255 is a stunning open-plan home design that's an entertainer's dream with the living, dining, and alfresco areas located centrally within the home. With a gourmet kitchen ideally positioned to overlook the living area, and a large walk in-pantry, this home really has it all. The separate media room plus activity room will keep the kids entertained while the adults can relax in their private master suite sanctuary at the other end of the home.

Bed 1	4.5 x 4.4
Bed 2	3.3 x 3.0
Bed 3	3.0 x 3.0
Bed 4	3.5 x 3.0
Meals	4.3 x 2.8
Kitchen	3.0 x 4.9
Media	3.4 x 3.6
Living	4.1 x 5.0
Activity	4.1 x 3.6
Alfresco	3.9 x 3.5
Garage	5.8 x 5.8


total floor area 254.53m²

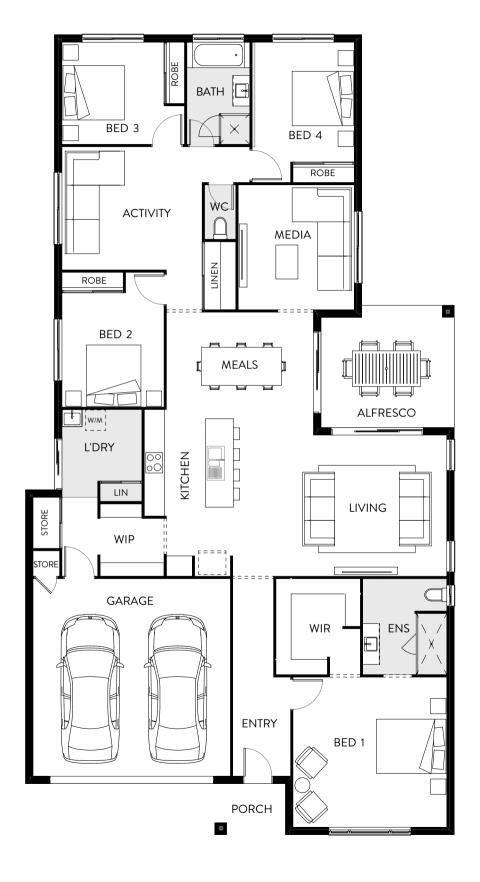
MIN. FRONTAGE

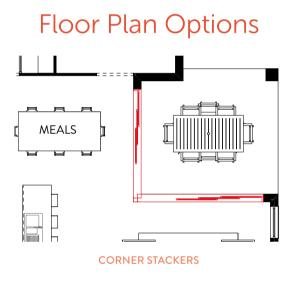
LENGTH 23.5m • WIDTH 12.6m

BEDS LIVING GARAGE BATHS STUDY

4 3 2 2 •







Tallowwood 261

The open-plan living area and alfresco of the Tallowwood 261 creates the ultimate central hub, adding a spacious feel to this beautiful home design. Cleverly designed, this spacious home has many living zones making it the perfect design for growing families. The gourmet kitchen overlooks the living area making entertaining a breeze, and with plenty of cupboards, this home is not short on storage!

4.4 x 3.4
3.4 x 3.0
3.4 x 3.0
3.3 x 3.1
4.8 x 3.1
5.1 x 3.0
4.4 x 3.1
4.0 x 4.0
4.0 x 2.9
1.9 x 0.6
4.8 x 3.4
5.8 x 5.8

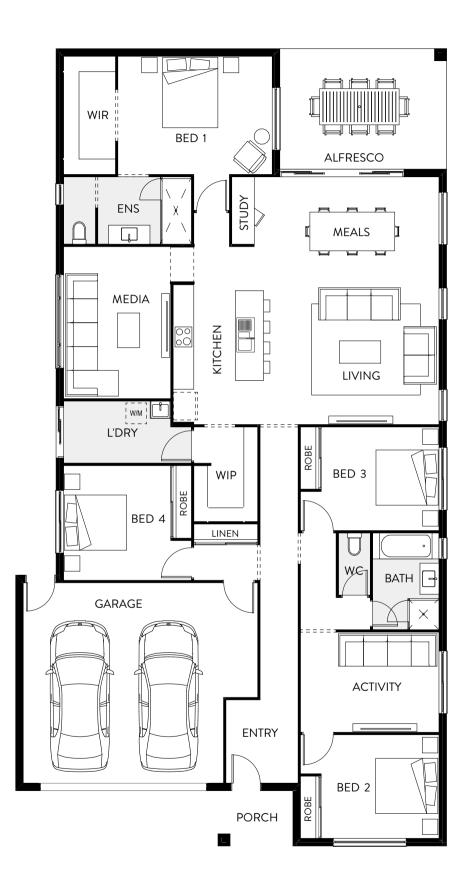
TOTAL FLOOR AREA 260.83m²

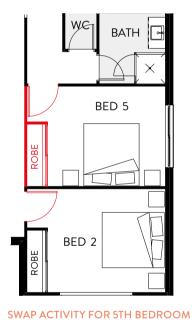
MIN. FRONTAGE 14m

LENGTH 23.0m • WIDTH 12.4m

BEDS







Willow 251

Enjoy peace and quiet in the Willow 251 with the living and dining areas situated at the rear of the home. The stunning alfresco made accessible by the gourmet kitchen and living zones will turn everyday living and entertaining into an exciting experience for all! Enjoy separate activity and media rooms for when you just want to get away from it all. The master suite is spacious and has a large walk-in robe and ensuite ready to retreat to when needed.

Bed 1	3.7 x 3.7
Bed 2	3.0 x 2.9
Bed 3	3.0 x 2.9
Bed 4	3.0 x 2.9
Meals	5.0 x 3.0
Kitchen	5.0 x 3.0
Media	2.9 x 3.6
Living	5.0 x 4.4
Activity	3.0 x 4.6
Study	1.8 x 0.9
Alfresco	4.7 x 2.9
Garage	5.8 x 5.8

total floor area 250.53m²

MIN. FRONTAGE

LENGTH 24.9m • WIDTH 11.7m

BEDS LIVING
4 3

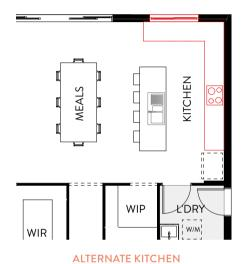
GARA 2 BATHS 2

31

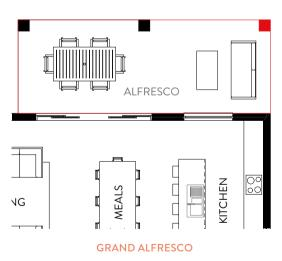
STUDY 1







ALIERNATE KITCHEN



Willow 267

Enjoy peace and quiet in the Willow 267 with the spacious living, alfresco and dining areas located at the rear of the home. The spacious media room is perfect for those Netflix nights in and the separate activity room and study is centrally located around the kids' bedrooms. The gourmet kitchen features a large walk-in pantry that cleverly leads to the laundry area, easily hidden away from guests! This home has been thoughtfully designed for the growing family.

Bed 1	3.8 x 3.9
Bed 2	3.0 x 3.2
Bed 3	3.0 x 3.8
Bed 4	3.0 x 3.6
Meals	5.0 x 3.0
Kitchen	5.0 x 3.0
Media	4.4 x 4.0
Living	5.0 x 3.5
Activity	3.3 x 2.8
Study	1.9 × 0.6
Alfresco	4.7 × 3.0
Garage	5.8 x 5.8

total floor area 266.94m²


MIN. FRONTAGE

LENGTH 25.1m • WIDTH 11.9m

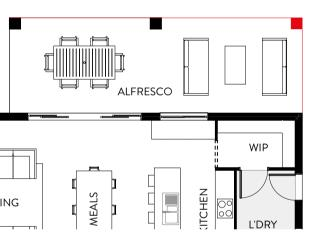
BEDS 4

LIVING 3 ARAGE 2

BATHS 2 STUDY







GRAND ALFRESCO




















14m Façade Options

Now that you've decided on a floor plan best suited to you and your family, it's time to choose the façade for your brand-new home. Designed with maximum street appeal in mind, we've put together a collection of 9 stunning façades to choose from.



Willow 287

Discover the Willow 287, a four-bedroom family home thoughtfully designed to balance comfort, functionality, and style. Its open-plan living area seamlessly integrates the kitchen, dining, and living spaces, fostering a dynamic hub for family get-togethers. Additionally, a generous outdoor alfresco area extends the living space, providing an ideal setting for outdoor enjoyment and relaxation. Designed with ample storage solutions and clever zones, this house plan offers organised living for all family members. Strategically situated bedrooms provide secluded retreats, with the master suite, an oasis of tranquillity, offering a spacious ensuite and walk-in robe providing parents with a private getaway within the home.

Bed 1	3.8 x 4.1
Bed 2	3.1 x 3.8
Bed 3	3.1 x 3.8
Bed 4	3.0 x 3.0
Meals	5.0 x 3.0
Kitchen	5.0 x 3.0
Media	3.6 x 4.4
Living	5.0 x 4.2
Activity	3.0 x 3.3
Study	1.8 x 0.7
Alfresco	4.8 x 3.0
Garage	5.8 x 5.8

total floor area 286.90m²

MIN. FRONTAGE

LENGTH 24.5m • WIDTH 13.8m

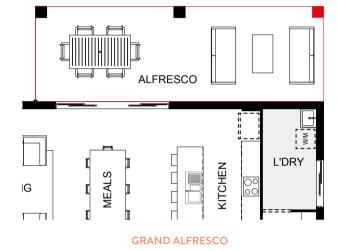
BEDS LIVING GARAGE BATHS STUDY

4 3 2 2 1



THE WILLOW 287 HOME DESIGN IS COMPATIBLE WITH THE 14M FAÇADE RANGE ONLY





ALTERNATE KITCHEN, WIP & LAUNDRY

Maple 234

The Maple 234 is a four-bedroom single-storey home design that does not compromise on space or functionality. The front master suite is thoughtfully tucked away from the rest of the home making it the perfect getaway retreat with ensuite and large walk-in robe. The openplan living and dining areas open up to the alfresco, offering an additional space perfect for entertaining family and friends. Complete with ample storage and a hidden laundry, this home is perfect for family living.

4.1 x 3.1
3.0 x 3.0
3.1 x 3.0
3.0 x 3.0
3.8 x 3.5
3.3 x 3.0
4.0 x 3.1
5.0 x 4.4
1.8 × 1.7
3.5 x 3.4
5.8 x 5.8

TOTAL FLOOR AREA 238.06m²


LIVING

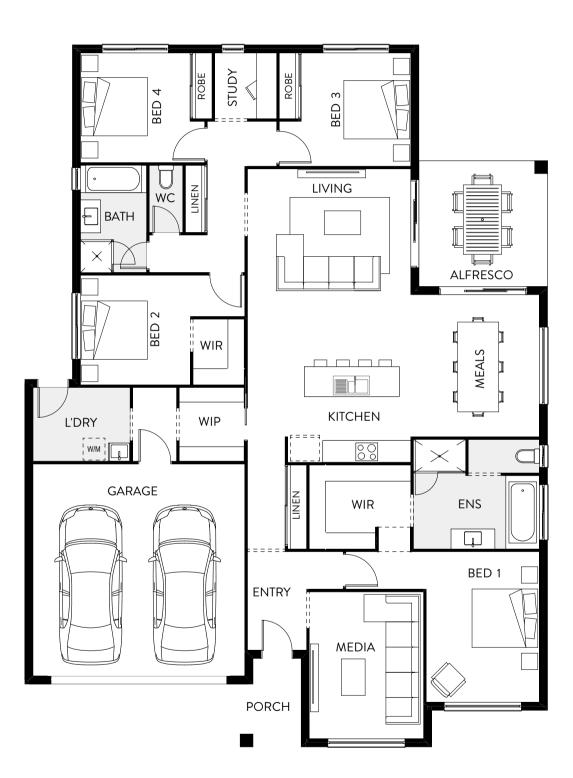
MIN. FRONTAGE 16m

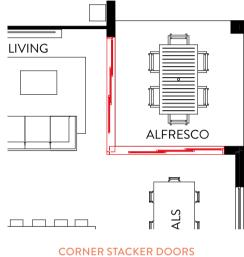
LENGTH 19.2m • WIDTH 14.3m

BEDS

STUDY 1







ALFRESCO LIVING

Linden 261

Sit back and relax in the Linden 261. This versatile and spacious home is best suited to a 16m lot. The front of the home is a children's retreat, with three-bedrooms situated off the conveniently located activity zone. Upon entering the living and dining area, you'll notice just how spacious this home design is. The gourmet kitchen is centrally located, making it perfect for entertaining, and has a walk-in pantry that leads you to a cleverly hidden laundry room. The private master suite has a spacious walk-in robe and ensuite. With a separate media room and study, this home really has it all.

Bed 1	4.6 x 3.2
Bed 2	3.8 x 3.0
Bed 3	3.2 × 3.0
Bed 4	3.5 x 3.0
Meals	3.9 x 3.5
Kitchen	3.6 x 3.0
Media	3.5 x 3.2
Living	5.4 x 4.0
Activity	4.4 x 3.5
Study	2.5 x 1.6
Alfresco	3.4 x 3.3
Garage	5.8 x 5.8

TOTAL FLOOR AREA 261.63m²

MIN. FRONTAGE 16m

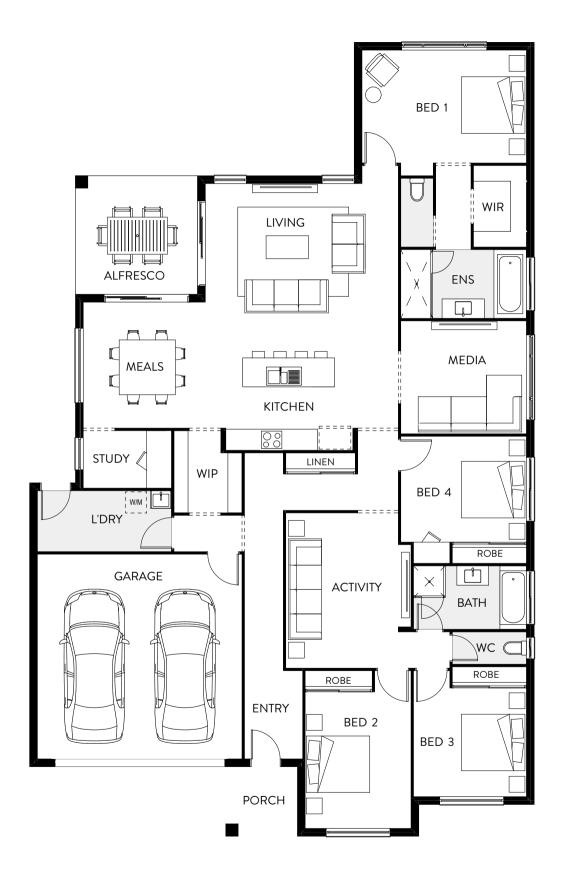
LENGTH 22.4m • WIDTH 14.3m

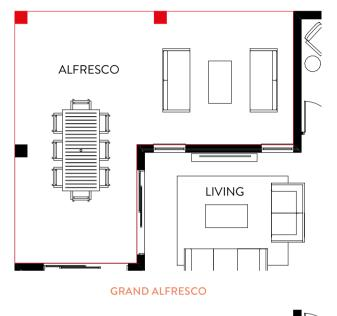
BEDS

28

STUDY 1







LIVING ALFRESCO

CORNER STACKER DOORS

Cedar 263

The Cedar 263 is a beautiful open-plan home design that's an entertainer's delight and sure to tick all the boxes for anyone looking to build a single-storey home. With a gourmet kitchen ideally positioned to overlook the living area, entertaining guests will be a treat, not to mention a separate media room to keep the kids entertained and a study space perfect for work-from-home setups. Ideally suited to a wider lot, this single-storey house plan is spacious, practical and sure to impress.

4.3 x 3.4
3.2 x 3.0
3.2 x 3.0
3.3 x 3.1
4.0 x 3.4
4.0 x 3.0
4.0 x 3.5
4.6 x 4.0
3.4 x 3.9
1.8 x 3.2
3.7 x 3.5
5.8 x 5.8

TOTAL FLOOR AREA 263.65m² MIN. FRONTAGE 16m

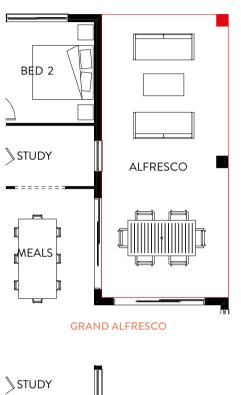
STUDY 1

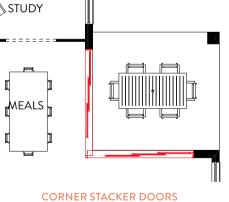
LENGTH 23.5m • WIDTH 14.3m

BEDS LIVING









Willow 303

The Willow 303 has a great balance of living and bedroom space and is best suited to a 16m lot frontage. This home design draws you in with the separate living and dining areas located at the rear of home, providing a central hub for entertaining. The kids' zone is cleverly located away from it all, and has three-bedrooms plus an activity and study room. The private office, library nook, and hidden laundry really enhance the liveability of this design. The master suite has been thoughtfully designed with a large walk-in robe and ensuite with a bath.

Bed 1	3.6 x 3.9
Bed 2	3.0 x 3.0
Bed 3	3.0 x 3.1
Bed 4	3.1 x 3.4
Meals	5.0 x 3.0
Kitchen	5.0 x 3.0
Media	4.0 x 5.1
Living	5.0 x 4.7
Activity	3.1 x 3.0
Study	2.6 x 2.0
Office	1.8 x 3.9
Alfresco	5.3 x 3.0
Garage	5.8 x 5.8

total floor area $302.45m^2$

MIN. FRONTAGE

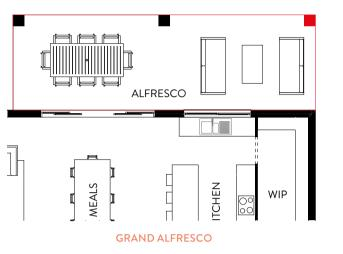
LENGTH 25.2m • WIDTH 14.3m

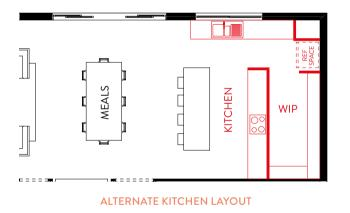
BEDS LIVING GARAGE BATHS STUDY

4 3 2 2 2





























16m Façade Options

Our stunning range of Nest by Hallmark façades have been curated to complement your choice of home design perfectly. Inspired by the latest trends in exterior design, you can mix and match from 9 gorgeous looks to create the ultimate kerb-appeal.



Myrtle 278

The Myrtle 278 is a functional home design best suited to an 18m lot frontage. The design incorporates a separate wing at the front of the home for three-bedrooms and an activity room. As you make your way through the gallery, you'll be greeted by an open-plan living, dining and alfresco area, plus a dual study room. The gourmet kitchen has a large walk-in pantry which then flows through to a hidden laundry. The spacious master suite is privately tucked away at the rear of the home and includes a generous walk-in robe and ensuite.

Bed 1	4.0 x 4.0
Bed 2	3.8 x 3.0
Bed 3	3.4 x 3.3
Bed 4	3.4 x 3.1
Meals	4.0 x 3.4
Kitchen	4.3 x 3.3
Media	4.0 x 3.9
Living	4.8 x 4.6
Activity	3.4 x 3.3
Study	3.4 x 2.0
Alfresco	3.6 x 3.3
Garage	5.8 x 5.8

total floor area 278.49m²

MIN. FRONTAGE

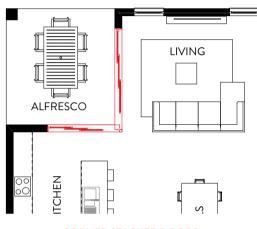
LENGTH 24.2m • WIDTH 15.0m

BEDS LIVING GARAGE BATHS STUDY

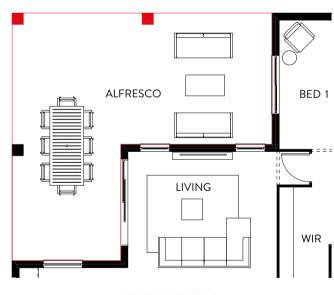
4 3 2 2 1







CORNER STACKER DOORS



GRAND ALFRESCO

Magnolia 303

The Magnolia 303 celebrates family living with three living zones, ensuring there's space for everyone to enjoy. This spacious four-bedroom home has been designed with functionality in mind with a separate kids' zone, central media room, and alfresco area to make the most out of Queensland living. The gourmet kitchen leads to a large walk-in pantry which then flows through to a hidden laundry. The private master suite is the ultimate space to get away from it all with a large walk-in robe and ensuite. Complete with dual study, walk-in linen cupboard and more, this home is ideal for family living.


Bed 1	4.3 x 4.2
Bed 2	3.1 x 3.1
Bed 3	3.8 x 3.4
Bed 4	3.5 x 3.0
Meals	4.5 x 3.5
Kitchen	4.5 x 3.0
Media	4.5 x 3.2
Living	6.9 x 3.5
Activity	4.9 x 3.4
Study	2.6 x 1.5
Alfresco	4.0 x 3.4
Garage	5.8 x 5.8

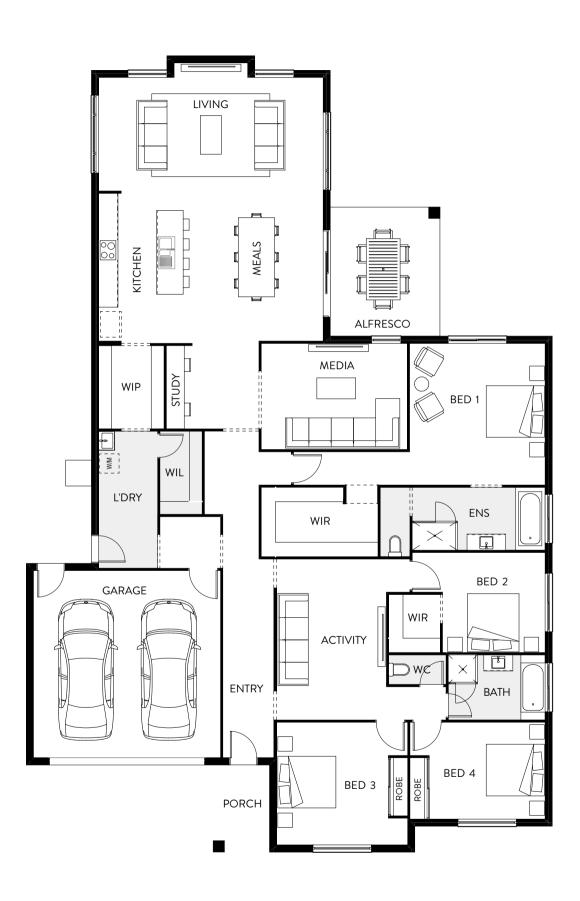
TOTAL FLOOR AREA 303.00m² MIN. FRONTAGE 18m

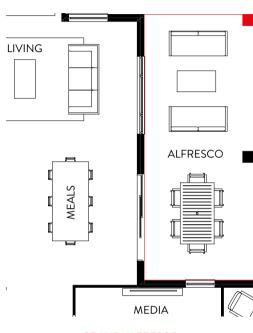
LENGTH 24.6m • WIDTH 16.3m

BEDS LIVING

STUDY







GRAND ALFRESCO



Willow 326

The Willow 326 is the largest home design in its family and is best suited to an 18m lot frontage. Discover true sophistication and refined design in this home plan. Enjoy peace and quiet with the living and dining areas at the rear of the home. The generous kitchen includes a spacious walk-in pantry fit for any growing family. Three-bedrooms are revolved around a central activity and study room, perfect for the kids. The master suite is a private sanctuary with large walk-in robe and ensuite. Complete with library nook, dual office, and spacious laundry, this home really has it all.

Bed 1	3.3 x 4.3
Bed 2	3.0 x 3.2
Bed 3	3.0 x 3.1
Bed 4	3.0 x 4.8
Meals	5.0 x 3.6
Kitchen	5.0 x 3.0
Media	6.3 x 3.7
Living	5.0 × 6.0
Activity	3.5 x 3.0
Study	2.8 × 2.6
Office	1.8 x 4.3
Alfresco	5.3 x 3.0
Garage	5.8 x 5.8

TOTAL FLOOR AREA 326.45m²

MIN. FRONTAGE

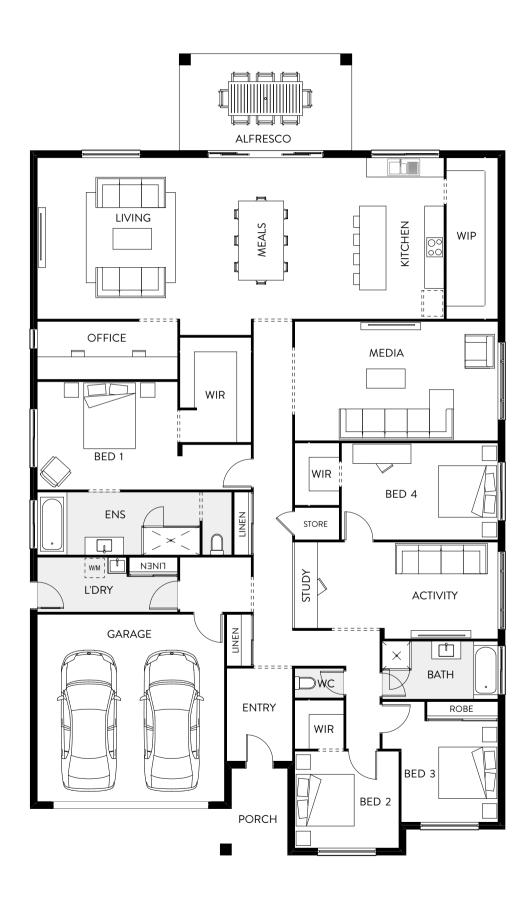
LENGTH 24.8m • WIDTH 14.7m

BEDS LIVING
4 3

GARAC 2 В.

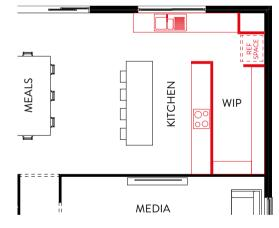
STUDY 2







GRAND ALFRESCO



ALTERNATE KITCHEN LAYOUT




















18m Façade Options

Now that you have chosen a home design, complete the look with one of 9 façade options expertly designed to perfectly fit your floor plan. Our stunning range of façades give you the flexibility and choice to achieve your ultimate dream home.



Outlook 287

Enjoy life in the Outlook 287, a spacious double-storey home design suited to a narrow lot. Sure to become the heart of the home, you'll love the open-plan kitchen and walk-in butler's pantry. The generous alfresco area makes entertaining family and friends a breeze. Upstairs you'll find a cleverly designed activity room and study nook, creating the ideal space for the kids to study and play. The spacious master suite includes a walk-in robe and ensuite with a nursery room to the side, making this the perfect home for growing families.

Bed 1	4.5 x 4.0
Bed 2	3.2 x 3.0
Bed 3	3.5 x 3.2
Bed 4	4.0 × 3.0
Nursery	2.5 x 2.3
Meals	4.8 x 2.3
Kitchen	3.4 x 2.7
Media	3.3 x 3.0
Living	4.7 x 3.9
Activity	4.7 x 3.1
Study	2.5 x 0.6
Office	2.8 x 0.7
Alfresco	3.5 x 3.0
Garage	5.8 x 5.8

TOTAL FLOOR AREA 287.55m² MIN. FRONTAGE 10m

LENGTH 20.3m • WIDTH 8.7m

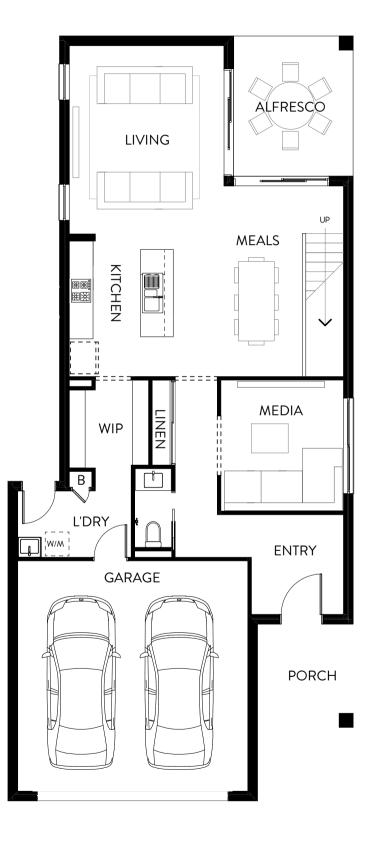
BEDS LIVING STUDY 2.5 4







First Floor



Second Floor



Grande 359

The Grande 359 is a spacious double-storey functional family home boasting three separate living areas, ensuring there's space for everyone. The open-plan living and dining areas flow through to an entertainer's alfresco, making the most of outdoor living in the Queensland climate. The gourmet kitchen features a large walk-in pantry which leads to the laundry and linen zone. The master suite is a private sanctuary, with reading room and nursery, plus large walk-in robe and resort style ensuite. Ideally suited to 14m wide lot, this double-storey house plan is spacious, making it perfect for family living.

6.1 x 3.5
3.7 x 3.2
3.5 x 3.0
3.6 x 3.0
3.6 x 3.0
2.8 x 2.5
5.1 x 1.3
4.3 x 3.6
3.0 x 4.6
4.0 x 3.6
5.1 x 4.4
3.5 x 3.0
3.6 x 2.0
4.4 x 3.9
5.8 x 5.8

total floor area $361.94m^2$

MIN. FRONTAGE


LENGTH 20.8m • WIDTH 12.3m

BEDS LIVING GARAGE BATHS STUDY

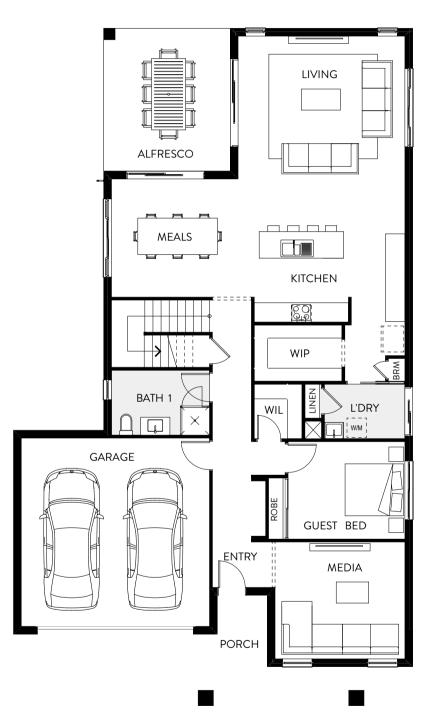
5 3 2 3 1



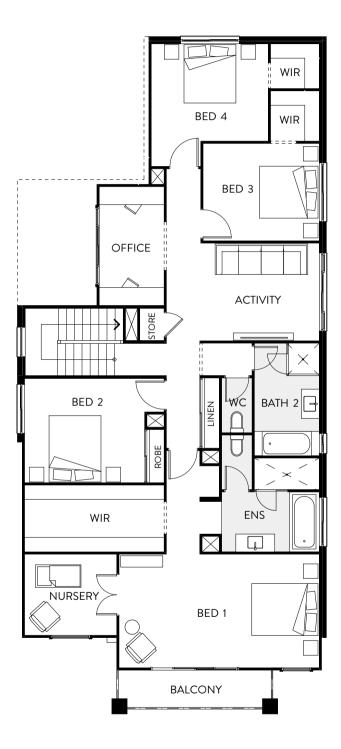




First Floor



Second Floor





Stay Connected

HAPPY HALLMARK CLIENTS

Nothing makes us happier than getting great feedback!

"Thank you so much to everyone that we dealt with while building our dream home. We would recommend Hallmark Home to anyone and would definitely build through you guys again." SHAE

"Always keen to help, great communication through the entire process, very pleasant to deal with and made the huge task of building our first home a very memorable experience." LANCE

"We have just moved into our Hallmark home and are thrilled with the result. We are extremely happy with the workmanship and were impressed with the quality finish of our home." ROSS AND VAL

FOLLOW US

Keep up with our latest news on Facebook & Instagram.



GET IN TOUCH

nallmarkhomes.com.au + 1300 326 515









Your place to grow

Building a new home is one of life's most exciting milestones. But it's also one of life's biggest decisions, so it's not to be taken lightly. Hallmark Homes have a long history of stability and a flawless record.

We're passionate about building beautiful homes and genuinely care about our customers. We think it shows in everything we do, from the smooth building process to the superb quality finishes in all our homes.

HALLMARKHOMES.COM.AU 1300 326 515

